

Features:

- 1. 0.36" (inch) digit height.
- 2. Excellent segment uniformity.
- 3. Sold state reliability.
- 4. Industrial standard size.
- 5. Low power consumption.
- 6. The product itself will remain within RoHS compliant Version.

Descriptions:

- 1. The DL2-361XSRB series is a lager 9.20 mm (0.36") high seven segment display designed for viewing distances up to 7 meters.
- 2. These displays provide excellent reliability in bright ambient light.
- 3. These devices are made with white segments and black surface.

Applications:

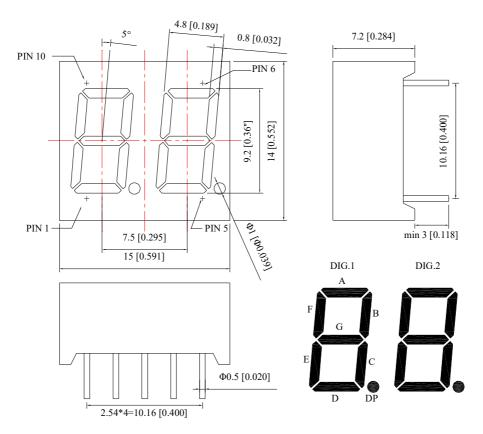
- 1. Audio equipment.
- 2. Instrument panels.
- 3. Digital read out display.

Device Selection Guide:

Model No.	Chip Material	Source Color	Description	
DL2-361ASRB			Common Anode	
DL2-361CSRB	AlGaInP	Ultra Red	Common Cathode	

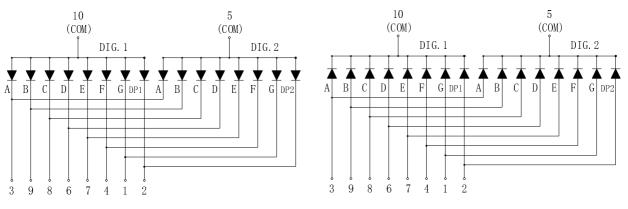
Spec No: BL2-361XSRB Rev No: V.2 Date: Nov/05/2010 Page: 2 OF 6

Package Dimension:



DL2-361ASRB

DL2-361CSRB



Notes:

- 1. All dimensions are in millimeters (inches).
- 2. Tolerance is ± 0.25 mm (.010") unless otherwise noted.
- 3. Specifications are subject to change without notice.

Spec No: BL2-361XSRB Rev No: V.2 Date: Nov/05/2010 Page: 3 OF 6

♦ Absolute Maximum Ratings at Ta=25 °C

Parameter	Symbol	Max.	Unit	
Power Dissipation Per Segment	PD	70	mW	
Peak Forward Current Per Segment (1/10 Duty Cycle, 0.1ms Pulse Width)	IFP	100	mA	
Forward Current Per Segment	IF	25	mA	
Derating Linear From 50℃		0.4	mA/℃	
Reverse Voltage	VR	5	V	
Operating Temperature Range	Topr	-40℃ to +80℃		
Storage Temperature Range	Tstg	-40°C to +85°C		
Soldering Temperature	Tsld	260°C for 5 Seconds		

Electrical Optical Characteristics at Ta=25 ℃

Parameter	Symbol	Min.	Тур.	Max.	Unit	Test Condition	
Luminous Intensity	lv	50	100		mcd	I _F =20mA (Note 1)	
Luminous Intensity Matching Ratio (Segment To Segment)	I _{v-m}			2:1		IF=10mA	
Peak Emission Wavelength	λр		632		nm	I _F =20mA	
Dominant Wavelength	λd		625		nm	I _F =20mA	
Spectral Line Half-Width	Δλ		25		nm	I _F =20mA	
Forward Voltage	V _F		2.00	2.80	V	I _F =20mA	
Reverse Current	I _R			50	μΑ	V _R =5V	

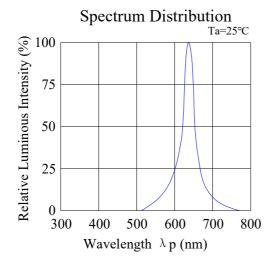
Notes:

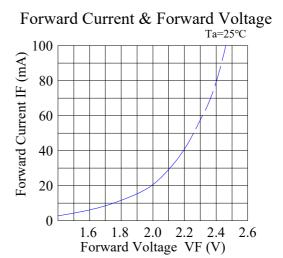
- 1. Luminous intensity is measured with a light sensor and filter combination that approximates the CIE eye-response curve.
- 2. The dominant wavelength (λ d) is derived from the CIE chromaticity diagram and represents the single wavelength which defines the color of the device.

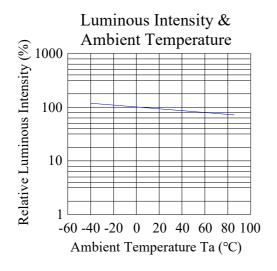
Spec No: BL2-361XSRB Rev No: V.2 Date: Nov/05/2010 Page: 4 OF 6

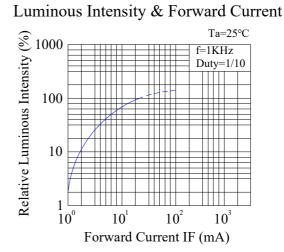
◆ Typical Electrical / Optical Characteristics Curves

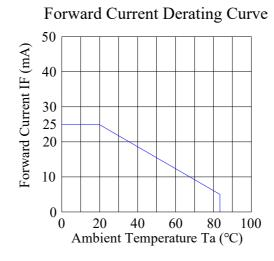
(25 $^{\circ}$ C Ambient Temperature Unless Otherwise Noted)











Please read the following notes before using the datasheets:

1. Over-current-proof

Customer must apply resistors for protection, otherwise slight voltage shift will cause big current change (Burn out will happen).

- Storage
 - 2.1 Do not open moisture proof bag before the products are ready to use.
 - 2.2 Before opening the package, the LEDs should be kept at 30° C or less and 90%RH or less.
 - 2.3 The LEDs should be used within a year.
 - 2.4 After opening the package, the LEDs should be kept at 30° C or less and 70%RH or less.
- 3. Soldering Condition
 - 3.1 Pb-free solder temperature profile.
 - 3.2 Reflow soldering should not be done more than two times.
- 4. Soldering Iron

Each terminal is to go to the tip of soldering iron temperature less than 260° C for 5 seconds within once in less than the soldering iron capacity 25W. Leave two seconds and more intervals, and do soldering of each terminal. Be careful because the damage of the product is often started at the time of the hand solder.

Repairing

Repair should not be done after the LEDs have been soldered. When repairing is unavoidable, a double-head soldering iron should be used. It should be confirmed beforehand whether the characteristics of the LEDs will or will not be damaged by repairing.

6. Caution in ESD

Static Electricity and surge damages the LED. It is recommended to use a wrist band or anti-electrostatic glove when handling the LED. All devices equipment and machinery must be properly grounded.

Spec No: BL2-361XSRB Rev No: V.2 Date: Nov/05/2010 Page: 6 OF 6